ATTITUDES TOWARDS LGBTI+ RIGHTS AND ISSUES IN SERBIA: 2015 VS 2020



METHODOLOGY

Data collection period	27th November to 21st December 2020					
Location	Albania, Bosnia and Herzegovina, Kosovo, Montenegro, North Macedonia, Serbia					
Target populations	Citizens 18+					
Method of data collection	CATI (Computer-assisted telephone survey), in combination with CAWI (Computer-asold, hard to reach with CATI method. Percentage of interviews realized with CAWI: 9% in Albania, 10% in Montenegro, 7% Serbia each. In Kosovo only the CATI method was used.					
Sampling frame	CATI: Electronic Telephone Directory; CAWI: IPSOS on-line panel database					
Type of sample and method of selection	CATI: Two stage stratified representative sample with quota method of respondents Strata: Officially defined regions with countries within countries, and types of settle Primary sampling units: households (sample random sampling) Secondary sampling units: respondent within household (quota based on gender					
	CAWI: Quota sample - respondent (quota based on region, type of settlement, gende					
Poststratification	By gender, age, region and type of settlement (correction by level of education)					
Sample size	Total 6284; Albania 1014; Bosnia and Herzegovina 1015; Kosovo 1225; Montenegro 1008; North I					
Sampling error	±3.33% - lower bound of marginal error country-wise					



NOTE: Public opinion poll in the Western Balkans on the attitudes towards the LGBT+ people, with similar topics, was also realized in the year 2015, with national representative samples of the citizens 18+ years old (with a total sample of 6436 respondents) - with the support of NDI, USAID, and Civil Rights Defenders. For this part of the survey, the results are presented for both waves.

assisted web interviewing) used with population 18-44 years

% in North Macedonia, 20% in Bosnia and Herzegovina and

s' selection. lements (urban / other)

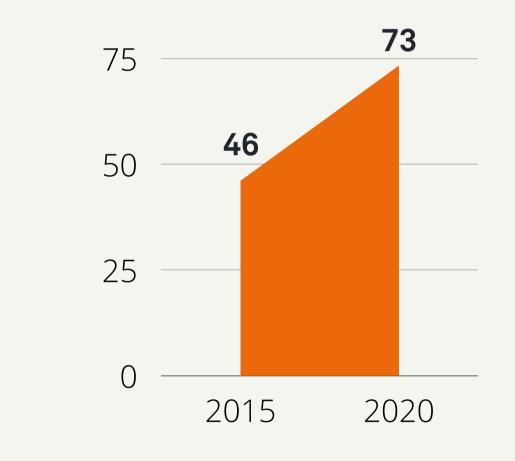
er and age)

ler, and age)

Macedonia 1017; Serbia 1005

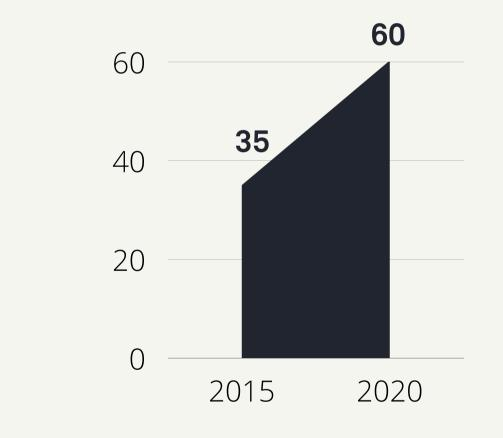
	Total	Gender		Age				Education			Region				Urbanity		Nationality				Communication with an LGBT+ person	
		Male	Female	18-29	30-44	45-49	60+	Primary or less	Secondary	College / Faculty	Belgrade	Vojvodina	Sumadija / West	South / East	Urban	Rural	Serbian	Hungarian	Muslim / Bosniac	Other	Yes	N
Ν	1005	481	524	188	258	250	309	289	525	191	231	271	281	223	589	416	838	36	18	113	328	677
N unw	1005	474	531	167	250	247	341	210	424	371	246	279	260	220	633	372	882	21	13	89	354	651
The right of LGBT+ persons to visit their partners in a hospital or prison	73.4	70	76	83	77	74	64	64	75	84	80	81	66	68	79	65	73	90	58	71	89	66
The right of LGBT+ persons to have health insurance based on partner's health insurance	60.0	56	63	69	66	58	51	47	62	74	64	66	52	58	65	53	60	65	60	59	76	52
The right of LGBT+ persons to court proceedings on the division of property in the event of termination of cohabitation	59.2	54	64	71	62	58	50	50	60	71	63	67	54	52	62	55	59	71	59	60	75	51
The right of LGBT+ persons to inherit assets in the event of partner's death	59.0	54	64	72	64	54	51	46	60	76	63	66	52	56	65	51	58	77	59	63	74	52
The right of LGBT+ persons to be treated as a family member (to make decisions about partner) in the event of partner's illness or death	58.6	53	64	65	67	54	51	47	60	73	63	67	51	54	63	52	58	60	42	63	75	50
The right of LGBT+ persons to inherit a pension in the event of partner's death	57.8	52	63	70	64	54	48	49	58	71	64	63	52	53	62	52	58	58	59	59	74	50
The right of LGBT+ persons to adopt children	22.5	19	26	32	27	19	16	20	20	31	26	29	17	18	25	19	22	33	19	25	32	18

% OF PEOPLE WHO SUPPORT THE RIGHT OF LGBTI+ PEOPLE TO VISIT THEIR PARTNER IN HOSPITAL OR PRISON



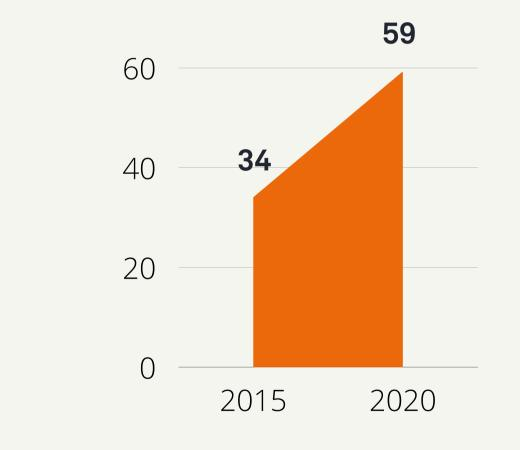


% OF PEOPLE WHO SUPPORT THE RIGHT OF LGBTI+ PEOPLE TO HAVE HEALTH INSURANCE BASED ON THE PARTNER'S



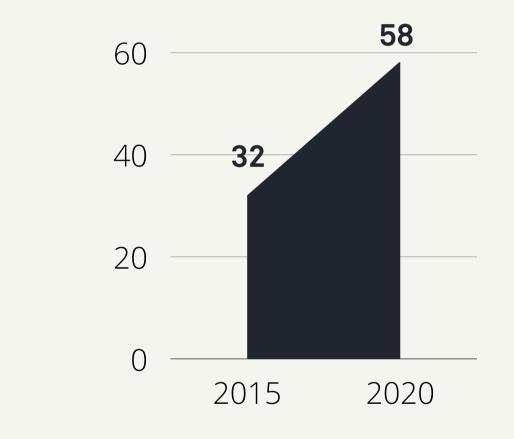


% OF PEOPLE WHO SUPPORT THE RIGHT OF LGBTI+ PEOPLE TO INHERIT ASSETS IN THE EVENT OF PARTNER'S DEATH



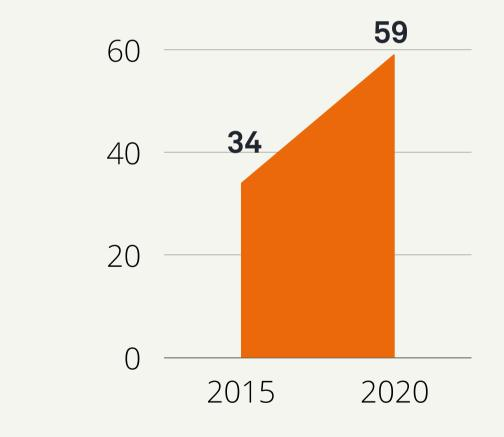


% OF PEOPLE WHO SUPPORT THE RIGHT OF LGBTI+ **PEOPLE TO INHERIT A PENSION IN THE EVENT OF PARTNER'S DEATH**



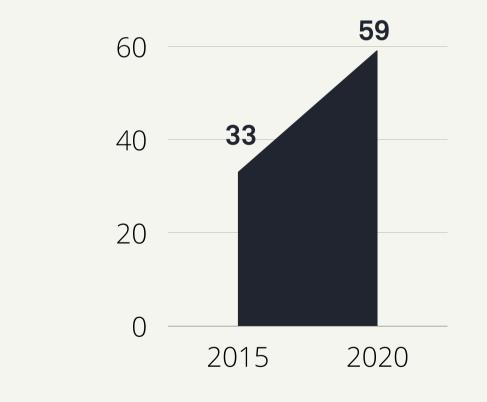


% OF PEOPLE WHO SUPPORT THE RIGHT OF LGBTI+ PEOPLE TO BE TREATED AS A FAMILY MEMBER IN THE **EVENT OF PARTNER'S ILLNESS OR DEATH**



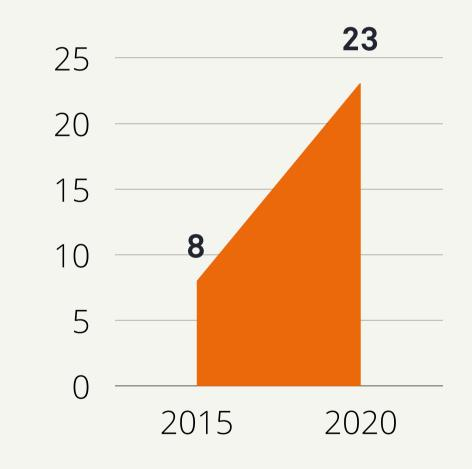


% OF PEOPLE WHO SUPPORT THE RIGHT OF LGBTI+ PEOPLE TO COURT PROCEEDINGS ON THE DIVISION OF PROPERTY IN THE EVENT OF TERMINATION OF COHABITATION





% OF PEOPLE WHO SUPPORT THE RIGHT OF LGBTI+ PEOPLE TO ADOPT CHILDREN

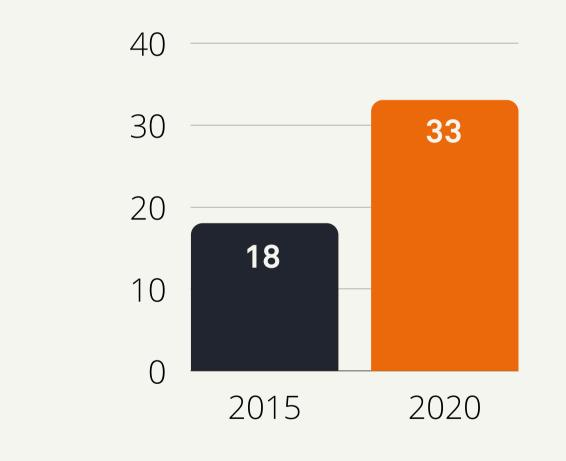




% OF PEOPLE WHO BELIEVE LGBT+ PERSONS SHOULD **REGULATED BY THE LAW ON SAME-SEX UNION**

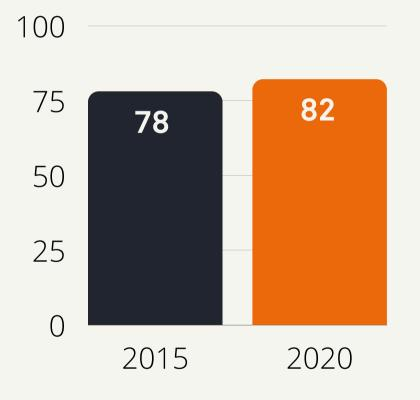


% OF PEOPLE WHO COMMUNICATE WITH ANYONE WHO IS UNDOUBTEDLY A MEMBER OF THE LGBTI+ POPULATION



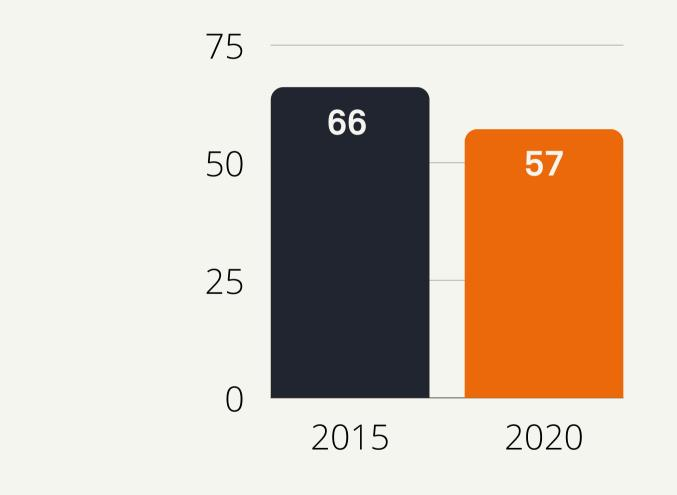


% OF PEOPLE WHO CLAIM "TO HAVE NOTHING AGAINST HOMOSEXUALS, BUT THEY SHOULD NOT SHOW THEIR SEXUAL ORIENTATION OUTSIDE THEIR HOME"



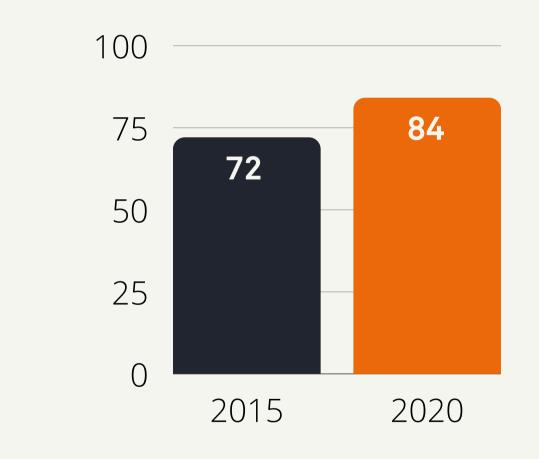


% OF PEOPLE WHO THINK HOMOSEXUALITY IS A DISEASE



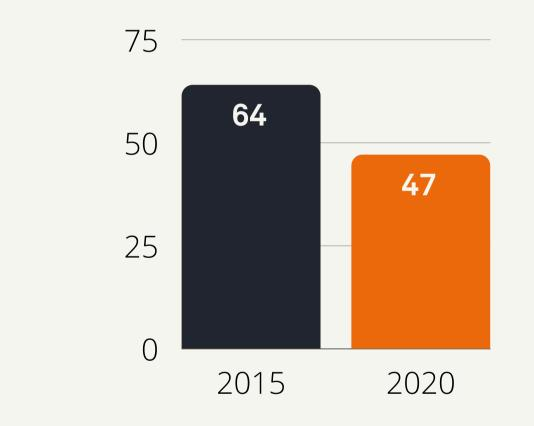


% OF PEOPLE WHO THINK HOMOSEXUALITY HAS EXISTED FOREVER & IS NOT A RECENTLY DETECTED PHENOMENON



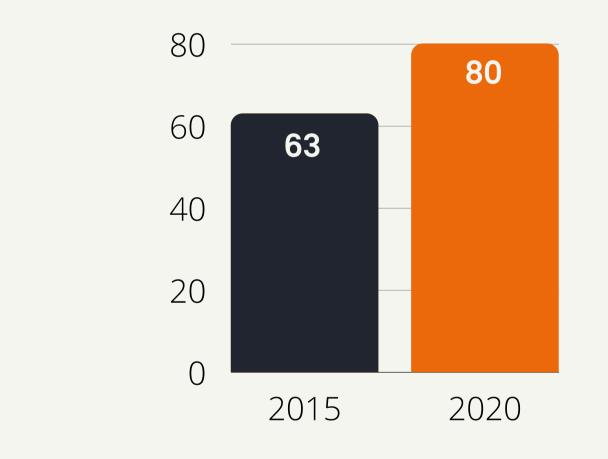


% OF PEOPLE WHO THINK THAT IF HOMOSEXAULITY WERE NORMAL, THE CHURCH / RELIGIOUS COMMUNITY WOULD HAVE APPROVED OF IT



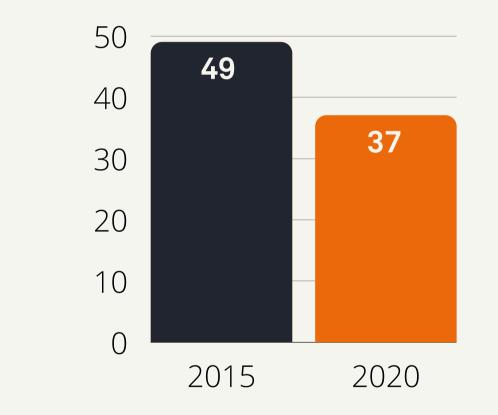


% OF PEOPLE WHO THINK THAT HOMOSEXUALS ARE CITIZENS JUST LIKE ALL OTHER



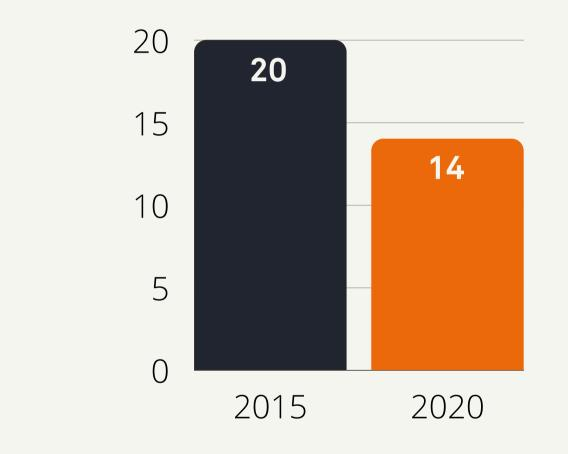


% OF PEOPLE WHO THINK THAT IF IT WEREN'T FORCED BY THE WEST, THERE WOULD BE NO HOMOSEXUALS IN SERBIA



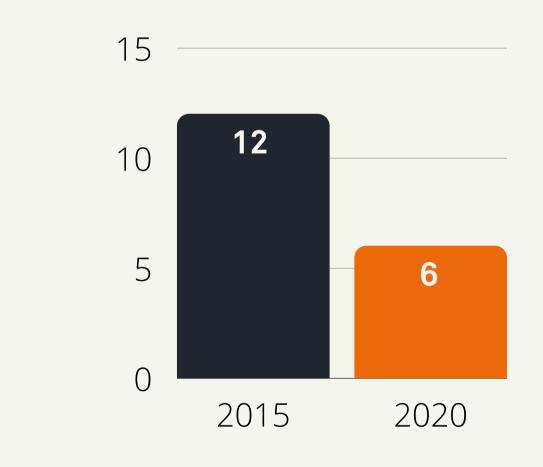


% OF PEOPLE WHO THINK HOMOSEXUALS ARE NO BETTER THAN CRIMINALS AND SHOULD BE PUNISHED SEVERELY



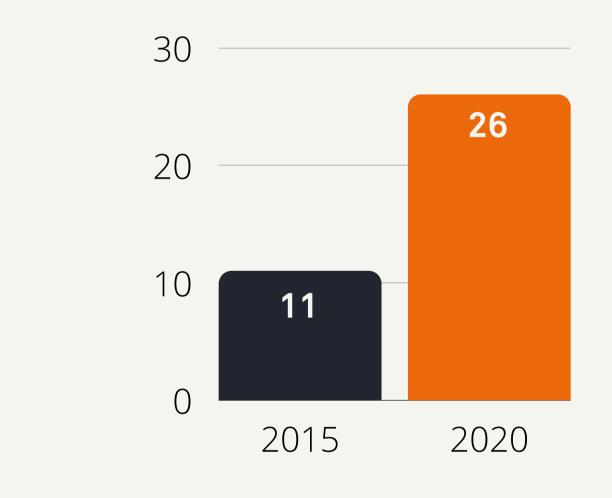


% OF PEOPLE WHO THINK THAT IT'S ABSOLUTELY RIGHT TO FIGHT WITH HOMOSEXUALS



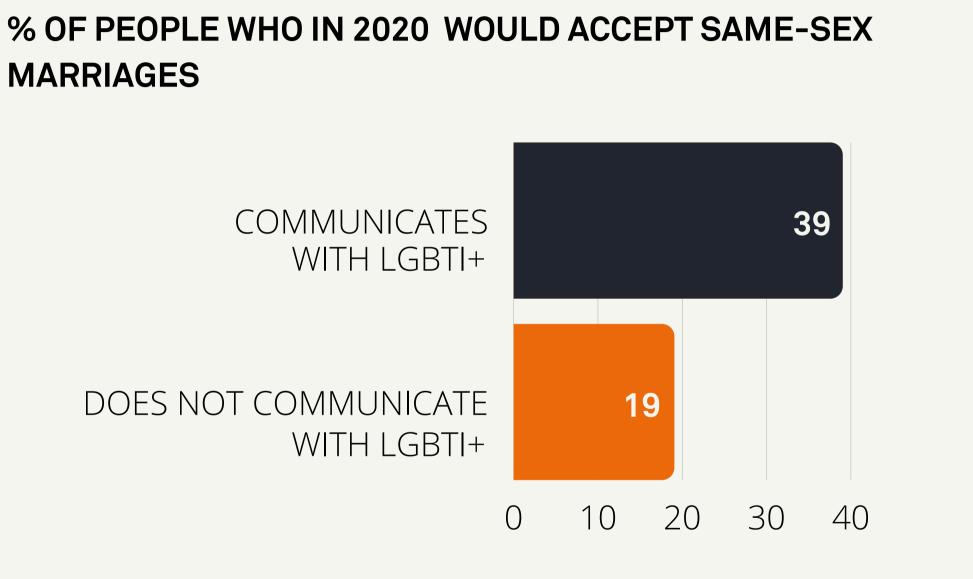


% OF PEOPLE WHO ACCEPT SAME-SEX MARRIAGES



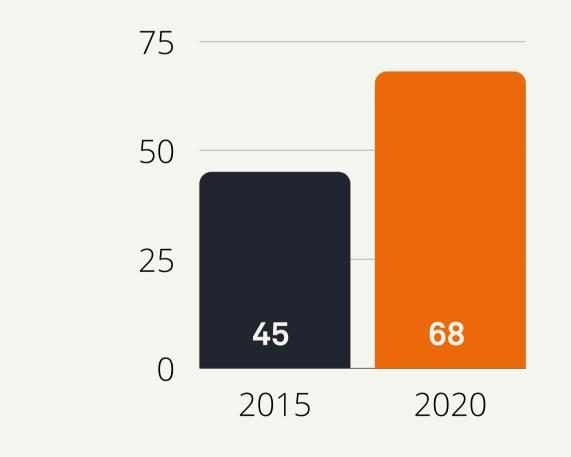


MARRIAGES



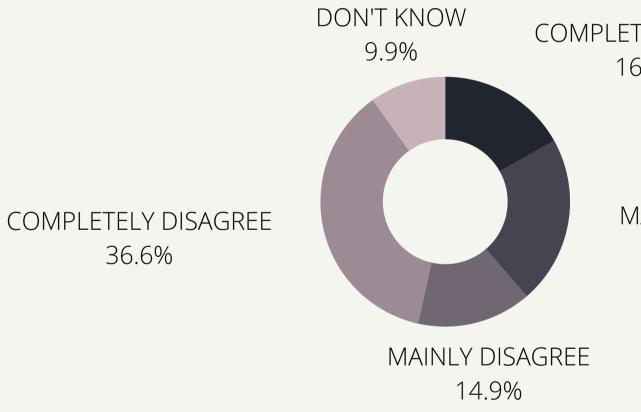


% OF PEOPLE WHO SUPPORT THE RIGHT OF LGBTI+ **GROUP TO PEACEFULLY WALK THROUGH BELGRADE**





% OF PEOPLE WHO AGREE THAT BELGRADE SHOULD HOST THE EURO PRIDE 2022





COMPLETELY AGREE 16.8%

> MAINLY AGREE 21.8%

